

This activity book belongs to:

ACTIVITY BOOK PAKENHAM LEVEL CROSSING REMOVAL PROJECT







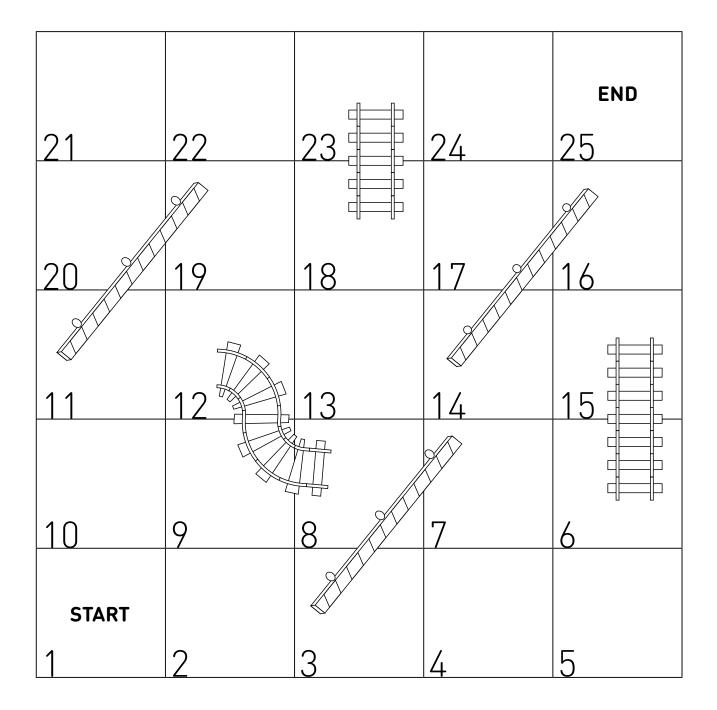
levelcrossings.vic.gov.au

Colour me in, then play me!


It's like 'Snakes and Ladders' but it's called **'Boom Gates and Train Tracks'!** Read below and find out how to play.

Instructions

- 1. Each player starts at the number one square. Use something from your home or your pocket as a playing piece.
- 2. Take turns to roll the dice (See page 3 for a dice you can make yourself!) and move your playing piece forward the number of spaces shown on the dice.
- 3. If your playing piece lands on the bottom of the track, move to the top of the track.
- 4. If your playing piece lands on the top of the boom gate, move to the bottom of the boom gate.
- 5. The first player to get to the space that says 'end' is the winner!

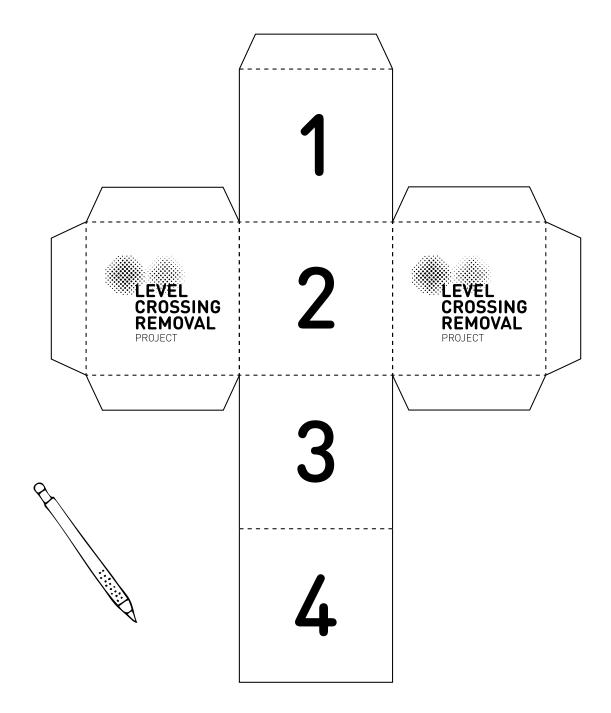


Colour me in, cut me out, then play me!




Instructions


- 1. Colour me in!
- 2. Cut around the outside of the shape. Note: You might need an adult to help you do this!
- 3. Once you have cut out your dice you need to fold along the dashed inside lines and tabs.
- 4. Then put some glue on the tabs and push them against the opposite side.
- 5. Assemble your dice by gluing the rest of the faces along the tabs to form your cube!
- 6. You can now use me for the game on page 1!

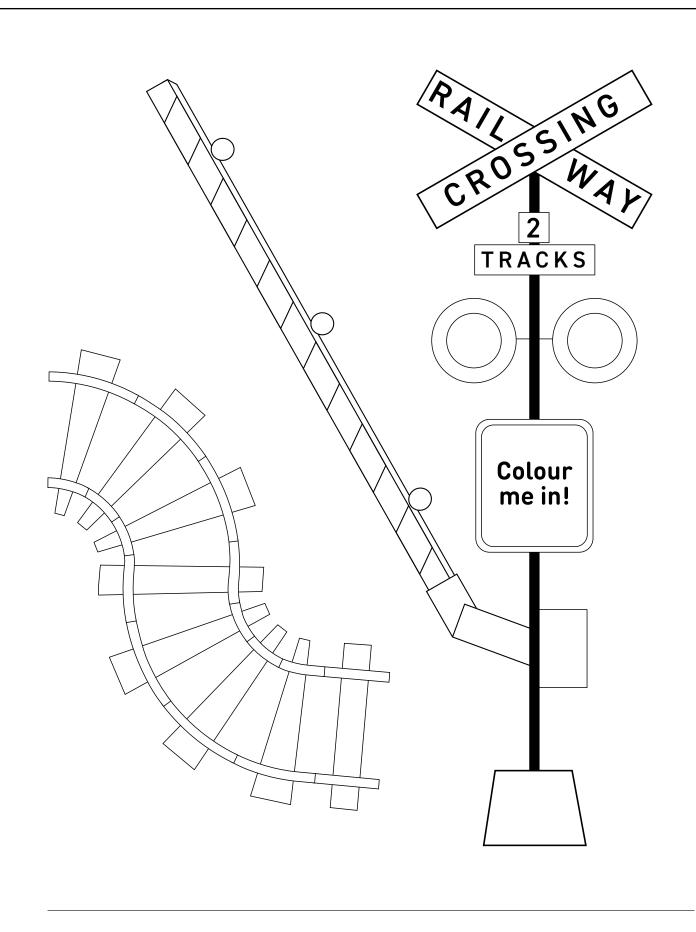


Colour me in, and learn!

There are lots of different kinds of construction vehicles, and each one has its own job! **Here are a few you can find on the level crossing removal sites.**







contact@levelcrossings.vic.gov.au 1800 105 105

Level Crossing Removal Project GPO Box 2392, Melbourne VIC 3001



@levelcrossings

C=O=O Interpreter

Translation service – For languages other than English, please call 9209 0147.

Please contact us if you would like this information in an accessible format.

If you need assistance because of a hearing or speech impairment, please visit relayservice.gov.au